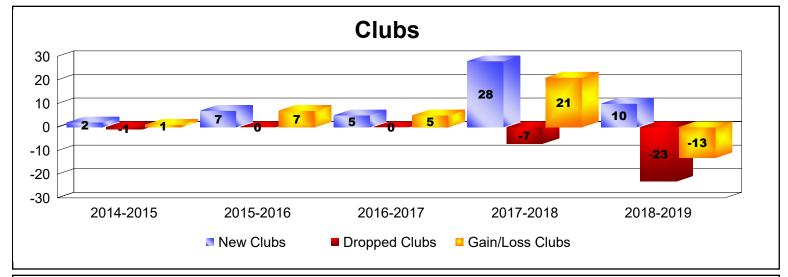
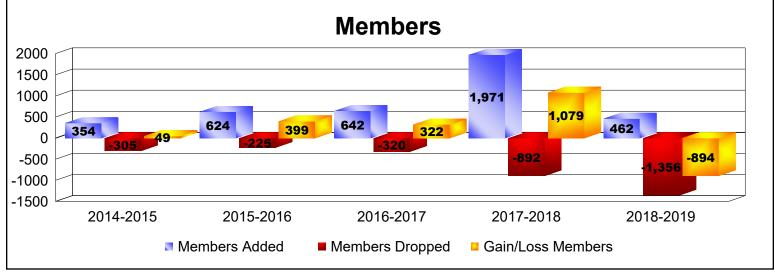
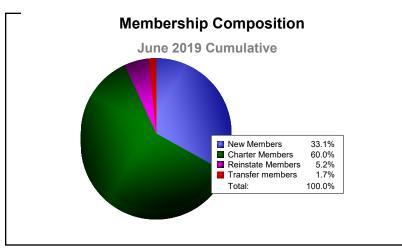
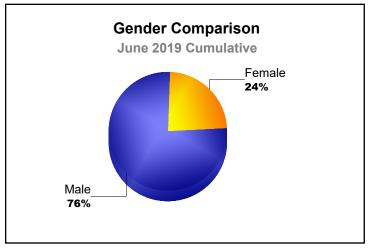
District 3234H2 As of June 2019 Cumulative

Year	New Clubs	Dropped Clubs	Gain/ Loss Clubs	New Members	Charter Members	Reinstate Members	Transfer Members	Total Member Added	Total Members Dropped	Gain/ Loss Members
2014-2015	2	-1	1	267	50	26	11	354	-305	49
2015-2016	7	0	7	380	188	38	18	624	-225	399
2016-2017	5	0	5	463	143	16	20	642	-320	322
2017-2018	28	-7	21	1067	700	188	16	1971	-892	1079
2018-2019	10	-23	-13	153	277	24	8	462	-1356	-894
Average	10	-6	4	466	272	58	15	811	-620	191









MBR0065 Page 1 of 1 10/23/2019 1:29:21PM